

MIDTERM EXAMINATION 2010

Question No: 1 (Marks: 1) - Please choose one

By following modern system engineering practices simulation of reactive systems is no longer necessary ► True

False <u>click here for detail</u>

Question No: 2 (Marks: 1) - Please choose one The state transition diagram

- depicts relationships between data objects
- depicts functions that transform the data flow
- ▶ indicates how data are transformed by the system
- ▶ indicates system reactions to external events <u>click here for detail</u>

Question No: 3 (Marks: 1) - Please choose one Control flow diagrams are

- needed to model event driven systems. <u>Click here for detail</u>
- required for all systems
- used in place of data flow diagrams
- useful for modeling user interfaces

Question No: 4 (Marks: 1) - Please choose one

A change becomes ----- because of close presence of data and functions

- ► Localized (page 81)
- ► Private
- ► Global
- ► Accessible

Question No: 5 (Marks: 1) - Please choose one A complex System evolves from a

- ▶ smaller system page 83 click here for detail
- ▶ medium sysetem
- ► bigger system
- non of the given

Muhammad Moaaz Siddiq – MCS (2nd) mc100401285@Gmail.com

Coupling is a measure ofof a module or component. Independent (Page 71) Dependent Closeness All of the given Question No: 7 (Marks: 1) - Please choose one Software Maintenance phase involves Debugging Adding new features making changes all of the given click here for detail Question No: 8 (Marks: 1) - Please choose one The hardest single part of building a software system is deciding precisely to build. what (Page 17) How When Why Question No: 9 (Marks: 1) - Please choose one Interaction Diagrams depict the Behavior of the system Static Dynamic (Page 106) Active Non of the above		(Marks: 1) - Please choose one	
 Dependent Closeness All of the given Question No: 7 (Marks: 1) - Please choose one Software Maintenance phase involves Debugging Adding new features making changes all of the given click here for detail Question No: 8 (Marks: 1) - Please choose one The hardest single part of building a software system is deciding precisely to build. what (Page 17) How When Why Question No: 9 (Marks: 1) - Please choose one Interaction Diagrams depict the Behavior of the system Static Dynamic (Page 106) Active 			
 Closeness All of the given Question No: 7 (Marks: 1) - Please choose one Software Maintenance phase involves Debugging Adding new features making changes all of the given click here for detail Question No: 8 (Marks: 1) - Please choose one The hardest single part of building a software system is deciding precisely to build. what (Page 17) How When Why Question No: 9 (Marks: 1) - Please choose one Interaction Diagrams depict the Behavior of the system Static Dynamic (Page 106) Active 		(Page 71)	
 All of the given Question No: 7 (Marks: 1) - Please choose one Software Maintenance phase involves Debugging Adding new features making changes all of the given click here for detail Question No: 8 (Marks: 1) - Please choose one The hardest single part of building a software system is deciding precisely to build. what (Page 17) How When Why Question No: 9 (Marks: 1) - Please choose one Interaction Diagrams depict the Behavior of the system Static Dynamic (Page 106) Active 			
Question No: 7 (Marks: 1) - Please choose one Software Maintenance phase involves > Debugging > Adding new features > making changes > all of the given click here for detail Question No: 8 (Marks: 1) - Please choose one The hardest single part of building a software system is deciding precisely to build. > what (Page 17) > How > When > Why Question No: 9 (Marks: 1) - Please choose one Interaction Diagrams depict the Behavior of the system > Static > Dynamic (Page 106) > Active			
Software Maintenance phase involves Debugging Adding new features making changes all of the given click here for detail Question No: 8 (Marks: 1) - Please choose one The hardest single part of building a software system is deciding precisely to build. what (Page 17) How When Why Question No: 9 (Marks: 1) - Please choose one Interaction Diagrams depict the Behavior of the system Static Dynamic (Page 106) Active	► All of the gi	/en	
 Debugging Adding new features making changes all of the given <u>click here for detail</u> Question No: 8 (Marks: 1) - Please choose one The hardest single part of building a software system is deciding precisely to build. what (Page 17) How When Why Question No: 9 (Marks: 1) - Please choose one Interaction Diagrams depict the Behavior of the system Static Dynamic (Page 106) Active 	Question No: 7	(Marks: 1) - Please choose one	
 Adding new features making changes all of the given <u>click here for detail</u> Question No: 8 (Marks: 1) - Please choose one The hardest single part of building a software system is deciding precisely to build. what (Page 17) How When Why Question No: 9 (Marks: 1) - Please choose one Interaction Diagrams depict the Behavior of the system Static Dynamic (Page 106) Active 		tenance phase involves	
 making changes all of the given <u>click here for detail</u> Question No: 8 (Marks: 1) - Please choose one The hardest single part of building a software system is deciding precisely to build. what (Page 17) How When Why Question No: 9 (Marks: 1) - Please choose one Interaction Diagrams depict the Behavior of the system Static Dynamic (Page 106) Active 	00 0		
 all of the given <u>click here for detail</u> Question No: 8 (Marks: 1) - Please choose one The hardest single part of building a software system is deciding precisely to build. what (Page 17) How When Why Question No: 9 (Marks: 1) - Please choose one Interaction Diagrams depict the Behavior of the system Static Dynamic (Page 106) Active 	•		
Question No: 8 (Marks: 1) - Please choose one The hardest single part of building a software system is deciding precisely to build. what (Page 17) How When Why Question No: 9 (Marks: 1) - Please choose one Interaction Diagrams depict the Behavior of the system Static Dynamic (Page 106) Active	•		
The hardest single part of building a software system is deciding precisely to build. what (Page 17) How When Why Question No: 9 (Marks: 1) - Please choose one Interaction Diagrams depict the Behavior of the system Static Dynamic (Page 106) Active	► all of the giv	en <u>click here for detail</u>	
 what (Page 17) How When Why Question No: 9 (Marks: 1) - Please choose one Interaction Diagrams depict the Behavior of the system Static Dynamic (Page 106) Active	Question No: 8	(Marks: 1) - Please choose one	
 How When Why Question No: 9 (Marks: 1) - Please choose one Interaction Diagrams depict the Behavior of the system Static Dynamic (Page 106) Active 	The hardest si	ngle part of building a software system is deciding precisely to b	uild.
 When Why Question No: 9 (Marks: 1) - Please choose one Interaction Diagrams depict the Behavior of the system Static Dynamic (Page 106) Active 	► what (Pag	e 17)	
 Why Question No: 9 (Marks: 1) - Please choose one Interaction Diagrams depict the Behavior of the system Static Dynamic (Page 106) Active 	► How		
Question No: 9 (Marks: 1) - Please choose one Interaction Diagrams depict the Behavior of the system ► Static ► Dynamic (Page 106) ► Active	► When		
Interaction Diagrams depict the Behavior of the system	► Why		
 Static Dynamic (Page 106) Active 	Question No:	(Marks: 1) - Please choose one	
 Dynamic (Page 106) Active 	Interaction Di	grams depict the Behavior of the system	
► Active	► Static		
	-	Page 106)	
► Non of the above			
	► Non of the a	bove	
Question No: 10 (Marks: 1) - Please choose one	Question No:	0 (Marks: 1) - Please choose one	
In Sequence Diagrams the time required by the receiver object to process the message is denoted by a			denoted by an-

- ► Activation Box (Page 108)
- ► Simple Box
- ► Arrow
- ► Non of the above

Question No: 11 (Marks: 1) - Please choose one A poorly designed interface can cause a user to make catastrophic errors is one of the motivations for GUI.

- True (Page 62)
- ► False

Question No: 12 (Marks: 1) - Please choose one Identifying System Features include ------

- ▶ log important information
- conduct business
- analyze business results
- ► all of the above (Page 98)

Question No: 13 (Marks: 1) - Please choose one Establishing responsibilities for objects includes

- ► Generalization Relationships
- Specialization Relationships
- ▶ all of the above (Page 86)
- identifying Association relationships

Question No: 14 (Marks: 1) - Please choose one Which of the following is a fact finding method?

- Site visits
- Prototyping
- Study of similar systems
- ► All of given

Seven common fact-finding methods (Sampling, Research, Observation, Questionnaires, Interviews, Prototyping, Joint Requirements Planning) are introduced as a means to discover requirements.

Question No: 15 (Marks: 1) - Please choose one

Windows mobile is a popular mobile operating system which seen commonly on PDAs. Which of the following category pair(s) best describe(s) it?

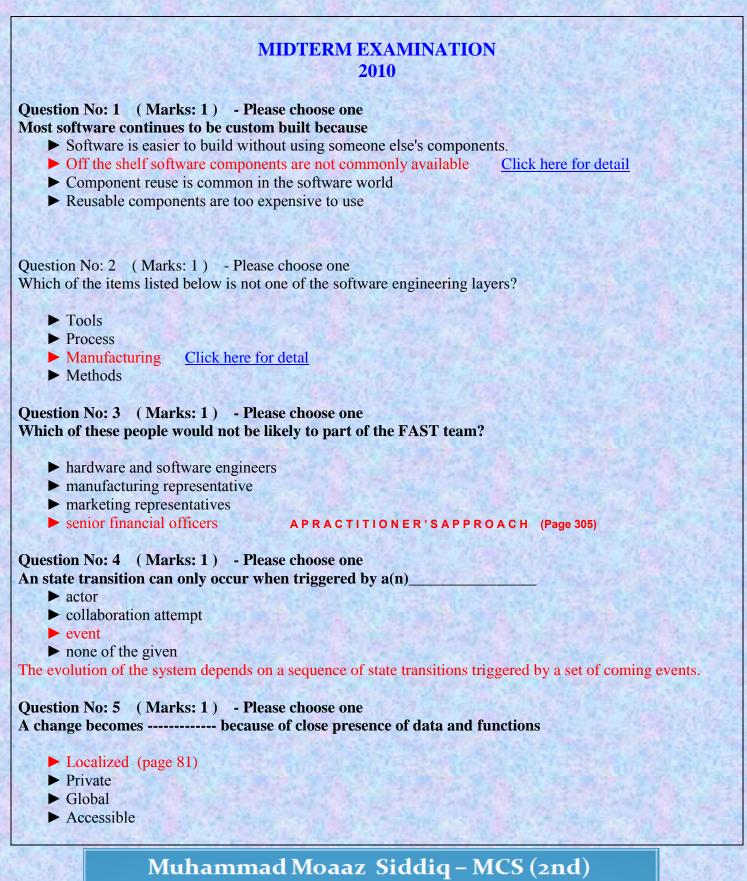
Application software, embedded software

- ► system software, web-based software
- ► application software, scientific software
- ► system software, embedded software

Question No: 16 (Marks: 1) - Please choose one The Object Oriented approach

- ▶ improves the reusability of codes. (Page 83)
- makes objects less independent.
- ▶ increases testing time.
- complicates mapping of a system model to an implementation model.

The object-oriented approach improves the maintainability, reusability, and extensibility of the software Click here for Detail



mc100401285@Gmail.com

```
Ouestion No: 6 (Marks: 1) - Please choose one
A process which does not take input is called
    miracle process
                         Miracle": Process has output, but no input
                                                             Click here for detail
    ► core process
    secondary process
    ▶ all of the above
Ouestion No: 7 (Marks: 1) - Please choose one
Data Store notation in DFDs presents.
    ► Data input
    ► Data output
    ▶ Data input and Data output (Page 54)
    ▶ non of the given
Ouestion No: 8 (Marks: 1) - Please choose one
Coupling is a measure of -----of a module or component.
    ► Independent (Page 71)
    ▶ Dependent
    ► Closeness
    ► All of the given
Ouestion No: 9 (Marks: 1) - Please choose one
If a problem is identified and fixed at a -----stage in the software development process, it will cost much
more than if it was fixed at and -----stage.
    ▶ eralier & lator
    ▶ after & before
    ▶ none of the above
    ▶ later and earlier (Page 17)
Question No: 10 (Marks: 1) - Please choose one
Once these requirements have been finalized, the ------ process starts.
    ► Construction (Page 18)
    Development
    ► Maintenance phase

    Construction and Development

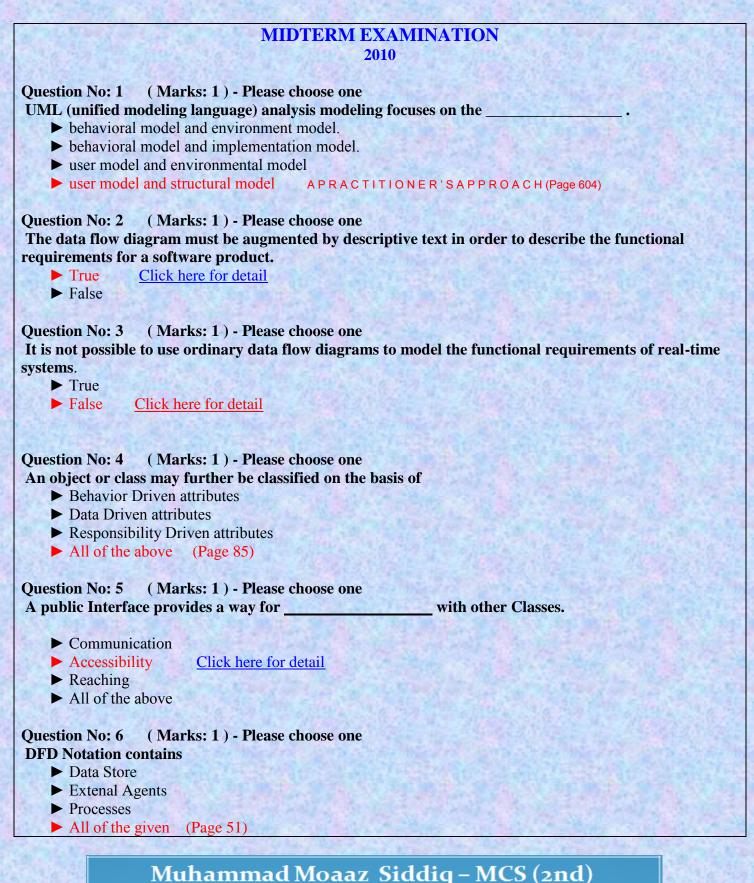
Question No: 11 (Marks: 1) - Please choose one
Identifying Whole-Part structures (Aggregations) means what are my ------
    ► Components (Page 95)
    ► Structures
    ► Objecs
    ► Classes
```

```
Ouestion No: 12 (Marks: 1) - Please choose one
Data design actually begins during the creation of the analysis model, not the architectural model.
    ► True
               Click here for detail
    ► False
Ouestion No: 13 (Marks: 1) - Please choose one
System Architecture is important to consider because it helps in making ------
    ► Mutual communication.
    ► Early design decisions.
    ► Reusable abstraction of a system.
    ► All of the above (Page 118)
Question No: 14 (Marks: 1) - Please choose one
Software architecture is "the ------ of the components of a program/system, their interrelationships,
and principles and guidelines governing their design and evolution over time."
    ► combination
    ► collection
    ▶ structure (Page 117)
    ▶ unification
Question No: 15 (Marks: 1) - Please choose one
Cohesion is about making sure each component does _____ thing and does it well.
    ► three
    ► two
    ▶ infinite
    ▶ one
            Click here for detail
Question No: 16 (Marks: 1) - Please choose one
Following are some statements associated with data flow diagrams. Identify the correct statement from
among them.
```

- ► DFDs are used to model complex interfaces.
- ► DFDs are used to represent only functional processing, data stores and data movements between functions. DFD over flow charts(Page 2)

▶ DFDs depict only processes which can be decomposed.

DFDs do not show external data sources and external data sinks



Question No: 7 (Marks: 1) - Please choose one A complex System evolves from a

- ► smaller system (Page 69)
- medium sysetem
- bigger system
- non of the given

Question No: 8 (Marks: 1) - Please choose one

Requirement engineering mainly deals with the ----- of the system

- definition phase (Page 16)
- development phase
- ▶ maintenance
- non of the above

```
Question No: 9 (Marks: 1) - Please choose one
Insufficient user involvement leads to ----- products.
```

- ▶ unacceptable (Page 19)
- ► ambigious
- dissatisfaction of customer to
- non of the above

Question No: 10 (Marks: 1) - Please choose one Which one is not the purpose of Interaction Diagrams ?

- Model interactions between objects
- Assist in understanding how a system (a use case) actually works
- Identify responsibilities/operations and assign them to classes
- ► Identify dependencies among objecs (Page 106)

Question No: 11 (Marks: 1) - Please choose one

Collaboration diagrams have basically two types of components: objects and ------

- messages (Page 111)
- ▶ methods
- ► classes
- non of the above

Question No: 12 (Marks: 1) - Please choose one

The scope description establishes the -----between the system we are developing and everything else in the universe

- ► Boundary (Page 31)
- ► Balance
- Constraint
- None of the given

Muhammad Moaaz Siddiq – MCS (2nd) mc100401285@Gmail.com Campus:- Institute of E-Learning & Modern

Studies (IEMS) Samundari

Question No: 13 (Marks: 1) - Please choose one Which one is not a type of messages which Sequence Diagrams Depict

- Synchronous
- Asynchronous
- ► Create
- ► Update (Page 108)

Question No: 14 (Marks: 1) - Please choose one What is the most crucial non-functional requirement of a system to control radiation dosages that are

emitted as treatment for cancer?

- Security
- ► Reliability
- ► Usability
- ► Accuracy (not sure)

Question No: 15 (Marks: 1) - Please choose one

Given below are some statements associated with data flow diagrams. Identify the correct statement from among them.

- ► Data flow is made use of to model what systems do.
- ▶ Flows of data can take place from a process to a sink.
- ► All processes have to be levelled or decomposed.
- Context diagram shows the major system processes. (Page 54)

Question No: 16 (Marks: 1) - Please choose one

What would be the most suitable architecture to develop a commercial web page to do business transactions over the internet?

- Client server model (p129)
- Island model
- ► RAD model
- Repository model

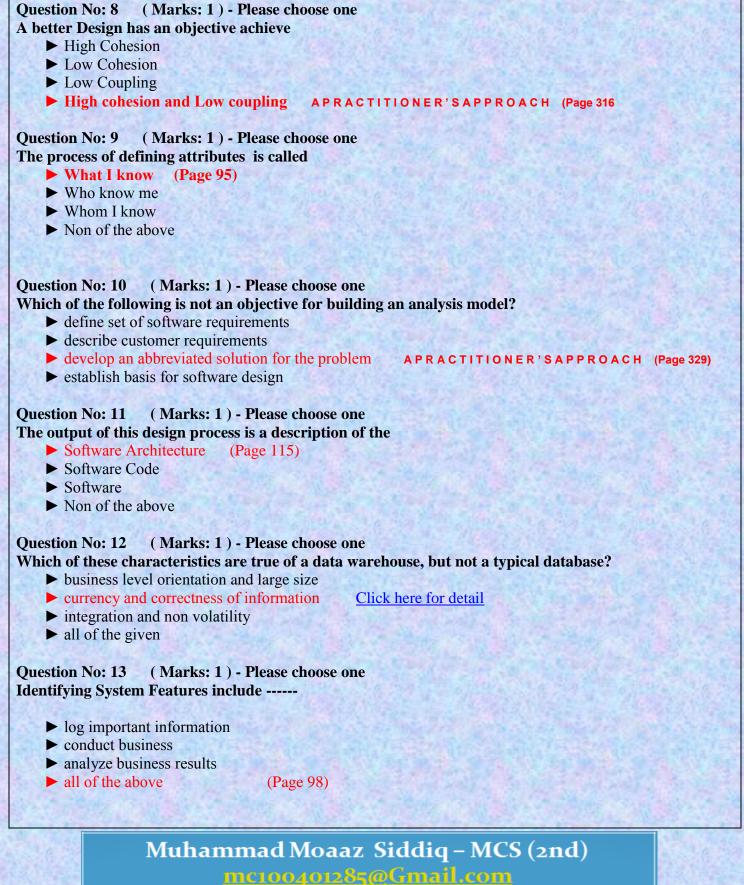
MIDTERM EXAMINATION 2010

Question No: 1 (Marks: 1) - Please choose one The first step in any OOA process model is to

- ▶ build an object-relationship model (p90)
- define collaborations between objects
- elicit customer requirements
- select a representation language

Muhammad Moaaz Siddiq – MCS (2nd) mc100401285@Gmail.com

10 M 1 1 1 M	No: 2 (Marks: 1) - Please choose one
-	components of an OOA model are
	ot reusable
	nsitive to timing and event processing
	able throughout the operational life of an application
	ructural in nature
	components: control and are sensitive to timing and event processing.
	view of Communication,
Dynamic	view of Control and Time.
Ouestior	No: 3 (Marks: 1) - Please choose one
	ccur whenever a(n)
	tor and the OO system exchange information APRACTITIONER'SAPPROACH (Page 622)
	ass operation is invoked
	essages are passed between objects
► a	l of the given
· · ·	
and the second second	No: 4 (Marks: 1) - Please choose one
	ving modern system engineering practices simulation of reactive systems is no longer necessary
► T	le
	Ilse <u>Click here for detail</u>
► F	llse <u>Click here for detail</u>
► F Questior	Ise Click here for detail No: 5 (Marks: 1) - Please choose one
► F Questior Informa	Ise <u>Click here for detail</u> No: 5 (Marks: 1) - Please choose one ion flow represents the manner in which data and control
► F Question Informa ► au	No: 5 (Marks: 1) - Please choose one ion flow represents the manner in which data and control e related to one another.
F Question Informa au C	Ise Click here for detail No: 5 (Marks: 1) - Please choose one ion flow represents the manner in which data and control e related to one another. e related to one another. APRACTITIONER'SAPPROACH (Page 312)
F Question Informa an C C W W	Ise Click here for detail No: 5 (Marks: 1) - Please choose one ion flow represents the manner in which data and control e related to one another. angeas each moves through the system. APRACTITIONER'SAPPROACH (Page 312) ill be implemented in the final design.
F Question Informa au Cl W W	Ise Click here for detail No: 5 (Marks: 1) - Please choose one ion flow represents the manner in which data and control e related to one another. e related to one another. APRACTITIONER'SAPPROACH (Page 312)
F Question Informa au Cl W W n	Ise Click here for detail No: 5 (Marks: 1) - Please choose one ion flow represents the manner in which data and control e related to one another. angeas each moves through the system. APRACTITIONER'SAPPROACH (Page 312) ill be implemented in the final design. one of the given
F Question Informa au C C W W n Question	No: 5 (Marks: 1) - Please choose one ion flow represents the manner in which data and control e related to one another. angeas each moves through the system. APRACTITIONER'SAPPROACH (Page 312) ill be implemented in the final design. one of the given No: 6 (Marks: 1) - Please choose one
F Question Informa C C W W M C Question Which v	Ise Click here for detail No: 5 (Marks: 1) - Please choose one ion flow represents the manner in which data and control e related to one another. angeas each moves through the system. APRACTITIONER'SAPPROACH (Page 312) ill be implemented in the final design. one of the given
F Question Informa ai Cl W w n Question Which v a	No: 5 (Marks: 1) - Please choose one ion flow represents the manner in which data and control e related to one another. angeas each moves through the system. APRACTITIONER'SAPPROACH (Page 312) ill be implemented in the final design. No: 6 (Marks: 1) - Please choose one ew should be consider first during software requirements analysis?
F Question Informa au C C W W M C N U Question Which v A au Ouestion C C N Ouestion	No: 5 (Marks: 1) - Please choose one ion flow represents the manner in which data and control e related to one another. angeas each moves through the system. APRACTITIONER'SAPPROACH (Page 312) ill be implemented in the final design. one of the given No: 6 (Marks: 1) - Please choose one ew should be consider first during software requirements analysis? tor view
F Question Informa C C W W M C Question Which v A ac C C C Which v C C C C C C C C C C C C C C C C C C C	Ise Click here for detail No: 5 (Marks: 1) - Please choose one ion flow represents the manner in which data and control e related to one another. angeas each moves through the system. APRACTITIONER'SAPPROACH (Page 312) Ill be implemented in the final design. one of the given No: 6 (Marks: 1) - Please choose one ew should be consider first during software requirements analysis? tor view ta view sential view
F Question Informa an C C W W n Question Which v ac d d e e s in	Ise Click here for detail No: 5 (Marks: 1) - Please choose one ion flow represents the manner in which data and control e related to one another. angeas each moves through the system. APRACTITIONER'SAPPROACH (Page 312) Ill be implemented in the final design. APRACTITIONER'SAPPROACH (Page 312) No: 6 (Marks: 1) - Please choose one ew should be consider first during software requirements analysis? tor view ta view sential view APRACTITIONER'SAPPROACH (Page 316)
F Question Informa au C C W W W W W W W W H C W H ich v W hich v M C W H ich v W H C W H C W H C W W H C W W W H C W W W H O W W W H O W H H O W H O W H H O W H O W H H O W H O W H H O W H H H O W H H H H	Ise Click here for detail No: 5 (Marks: 1) - Please choose one ion flow represents the manner in which data and control e related to one another. iangeas each moves through the system. APRACTITIONER'SAPPROACH (Page 312) ill be implemented in the final design. APRACTITIONER'SAPPROACH (Page 312) No: 6 (Marks: 1) - Please choose one ew should be consider first during software requirements analysis? tor view ta view sential view APRACTITIONER'SAPPROACH (Page 316)
 F Question an cl w cl w n Question Which v ac di ex in Question State Tr	Ise Click here for detail No: 5 (Marks: 1) - Please choose one ion flow represents the manner in which data and control e related to one another. e related to one another. APRACTITIONER'SAPPROACH (Page 312) ill be implemented in the final design. APRACTITIONER'SAPPROACH (Page 312) ill be implemented in the final design. APRACTITIONER'SAPPROACH (Page 312) No: 6 (Marks: 1) - Please choose one ew should be consider first during software requirements analysis? tor view ta view sential view APRACTITIONER'SAPPROACH (Page 316) No: 7 (Marks: 1) - Please choose one
 F Question Informa at cl w cl w n Question Which v ad et ad et in Question State Tr B 	Ilse Click here for detail No: 5 (Marks: 1) - Please choose one ion flow represents the manner in which data and control e related to one another. tangeas each moves through the system. APRACTITIONER'SAPPROACH (Page 312) till be implemented in the final design. APRACTITIONER'SAPPROACH (Page 312) till be implemented in the final design. APRACTITIONER'SAPPROACH (Page 312) tor view Aprection of the given No: 6 (Marks: 1) - Please choose one ew should be consider first during software requirements analysis? tor view APRACTITIONER'SAPPROACH (Page 316) No: 7 (Marks: 1) - Please choose one misition Diagram is helpful in determining
 F Question an ch ch<!--</td--><td>Idse Click here for detail No: 5 (Marks: 1) - Please choose one ion flow represents the manner in which data and control e related to one another. angeas each moves through the system. APRACTITIONER'SAPPROACH (Page 312) ill be implemented in the final design. one of the given No: 6 (Marks: 1) - Please choose one ew should be consider first during software requirements analysis? tor view ta view sential view pelementation view APRACTITIONER'SAPPROACH (Page 316) No: 7 (Marks: 1) - Please choose one emisition Diagram is helpful in determining usiness Understanding (Page 52)</td>	Idse Click here for detail No: 5 (Marks: 1) - Please choose one ion flow represents the manner in which data and control e related to one another. angeas each moves through the system. APRACTITIONER'SAPPROACH (Page 312) ill be implemented in the final design. one of the given No: 6 (Marks: 1) - Please choose one ew should be consider first during software requirements analysis? tor view ta view sential view pelementation view APRACTITIONER'SAPPROACH (Page 316) No: 7 (Marks: 1) - Please choose one emisition Diagram is helpful in determining usiness Understanding (Page 52)
 F Question an cl w cl w n Question Which v ac di ei di ei di ei in Question State Tr B P D 	Ide Click here for detail No: 5 (Marks: 1) - Please choose one ion flow represents the manner in which data and control e related to one another. rangeas each moves through the system. APRACTITIONER'SAPPROACH (Page 312) ill be implemented in the final design. one of the given No: 6 (Marks: 1) - Please choose one ew should be consider first during software requirements analysis? tor view ta view sential view oplementation view APRACTITIONER'SAPPROACH (Page 316) No: 7 (Marks: 1) - Please choose one ensition Diagram is helpful in determining usiness Understanding (Page 52) ocess Flow



Question No: 14 (Marks: 1) - Please choose one The two main documents produced during this phase are Requirement Statement and Requirement pecification. They are also called Requirement Definition and ------

Functional Specification

(Page 25)

- ► Mathematical specification
- System Specification
- ► None of the given

Question No: 15 (Marks: 1) - Please choose one

Project ----- defines the concept and range of the proposed solution, and limitations identify certain capabilities that the product will not include

- Scope (Page 30)
- ► Agreement
- ▶ Plan
- ► None of the given

Question No: 16 (Marks: 1) - Please choose one

Windows mobile is a popular mobile operating system which seen commonly on PDAs. Which of the following category pair(s) best describe(s) it?

- application software, embedded software (not sure)
- ► system software, web-based software
- application software, scientific software
- ► system software, embedded software

MIDTERM EXAMINATION 2010

Question No: 1 (Marks: 1) - Please choose one Control flow diagrams are.

- ▶ Needed to model event driven systems. <u>Click here for detail</u>
- ► Required for all systems.
- ► Used in place of data flow diagrams.
- ► Useful for modeling user interfaces.

Question No: 2(Marks: 1) - Please choose one

The Data dictionary contain description of each software.

- Configuration item.
- ► Data object APRACTITIONER'SAPPROACH (Page 356)
- ► Diagram
- Notation

Muhammad Moaaz Siddiq – MCS (2nd) mc100401285@Gmail.com Campus:- Institute of E-Learning & Moder

Question No: 3(Marks: 1) - Please choose one A cohesion class is one which emphasize ------unit of----.

- ► Single and multiple.
- Multiple and functionality
- Functional and single
- ► Single and functional (Page 72)

Question No: 4(Marks: 1) - Please choose one Flow charts represent.

- ► Sequence. (Page 50)
- ► Random
- Parallel
- Non of above

Question No: 5(Marks: 1) - Please choose one ----- gives OO the ability to handle essential

- **Decentralization** (Page 80)
- Centralization
- Decentralization and Centralization
- Non of above

Question No: 6(Marks: 1) - Please choose one

In sequence Diagram events are organized in a-----time line

- vertical (Page 106)
- horizontal
- Vertical and Horizontal
- Non of above

Question No: 7(Marks: 1) - Please choose one Asynchronous massages are denoted

- Half Arrow (Page 109)
- Simple Line
- ► Full Arrow
- Non of above

Question No: 8(Marks: 1) - Please choose one Software crisis came in 1960 what is the main reason to for the crisis

- Software development technique (Page 4)
- Hardware

- Software
- Non of above

Question No: 10 (Marks: 1) - Please choose one

central role of the software requirement Document in entire development process is related to

- Project planning
- Project tracing
- Change control
- All of above (Page 19)

Question No: 11 (Marks: 1) - Please choose one

The scope description establishes the ----- between the system we are developing and everything else in the universe. Project planning

- **Boundary** (Page 31)
- ► System
- limitation
- None of above

Question No: 12 (Marks: 1) - Please choose one

which one is not the type of massage which sequence diagram depict

- Synchronous
- ► asynchronous
- ► Create
- **Update** (Page 108)

Question No: 13 (Marks: 1) - Please choose one

cohesion is about making sure each component does------ thing and does it well

- ► Three
- ▶ infinite
- one APRACTITIONER'SAPPROACH (Page 381)
- ► two

Question No: 14 (Marks: 1) - Please choose one

what is the most important software quality of a web based transaction

- ► efficiency
- Modularity
- usability <u>click here for detail</u>
- Security

Muhammad Moaaz Siddiq – MCS (2nd) <u>mc100401285@Gmail.com</u> Campus:- Institute of E-Learning & Modern